

+234 80 9037 9888

info@wood-styles.com

For Production

: A1 = 1:5. A3 = 1:10

WS-DS-SD-WL-LHH-001

STD room wall panel

Floor 6

WP 01

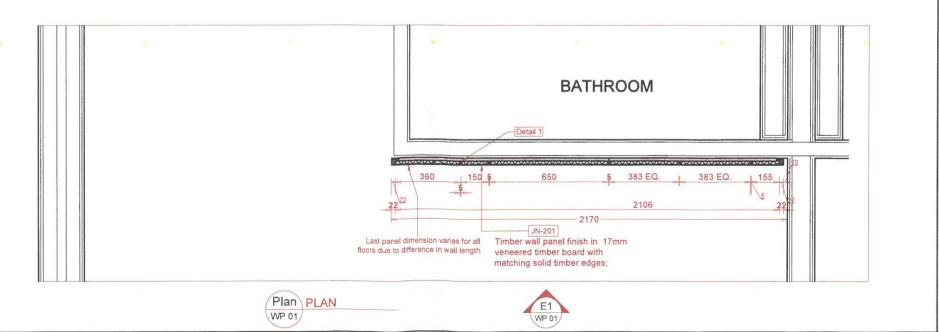
Right side-Shop Drawing

Checked

Cad File

Dwg No.

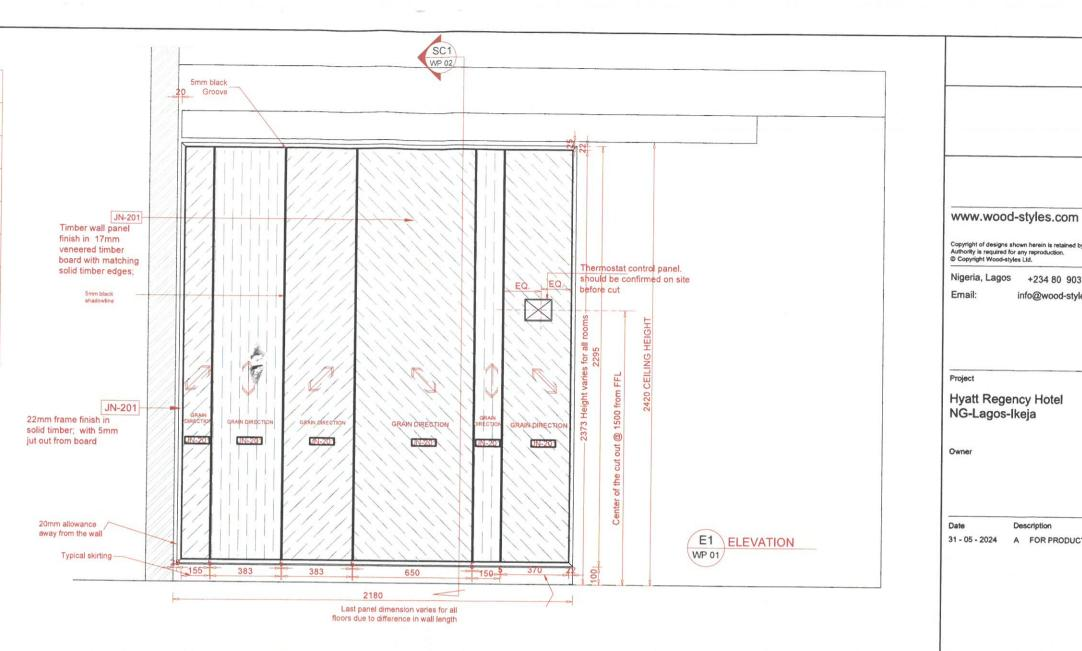
Cladding Position: Right side (Quantity: 11) (Face wall cladding) Note: Site dimension varies from room to room on the first floor



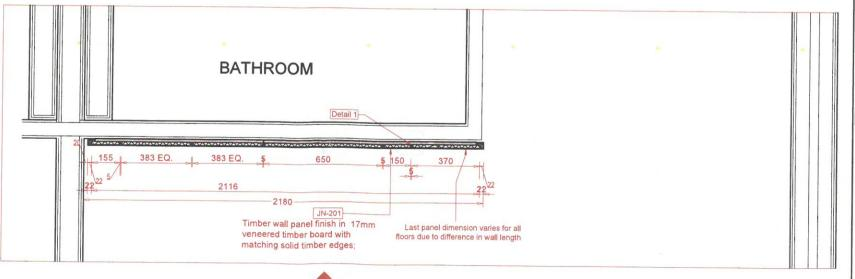
SIXTH FLOOR PLAN

## LEGEND - LEFT SIDE CLADDING

ROOM NO	LENGHT	HEIGHT
√603	2180 /	2410
√607	2180 /	2410
√610	2190 0	2410
√ <b>614</b>	2160 /	2410
√618	21900	2410
√621	2170 1	2410
√ 622	2220 (	2410
<sup>∨</sup> 630	2176	2410



Cladding Position : Left side (Quantity : 8) ( Face wall cladding) Note: Site dimension varies from room to room on the first floor



For Production

Description

A FOR PRODUCTION

+234 80 9037 9888 info@wood-styles.com

Cad File : WS-DS-SD-WL-LHH-001

STD room wall panel Left side-Shop Drawing

Floor 6

WP 01

SIXTH FLOOR PLAN



Plan PLAN